#### **Product data sheet**

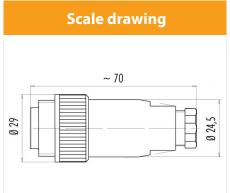
## Power connectors

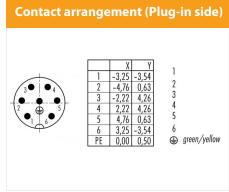


Product description RD24 cable connector, Contacts: 6+PE, 6.0 - 8.0 mm, shielding is not possible, screw clamp, IP67, PG9

RD24 series 692 Order number 99 0217 00 07







You can find the component part drawing and assembly instructions on the next page.

# Technical data

### **General values**

Connector design Connector locking system Termination Wire gauge (mm) Wire gauge (AWG) Cable outlet Upper limit temperature Lower limit temperature Customs tariff number Packaging Unit

cable connector screw screw clamp max. 1.50 mm<sup>2</sup> max. 16 6.0 - 8.0 mm 100 °C – 40 °C 85369010 40

### **Electrical values**

Rated current (40 °C) Rated voltage Rated impulse voltage Pollution degree Overvoltage category Insulating material group Insulation resistance EMC compliance Degree of protection

Mechanical operation

 $\geq 10^{10}\,\Omega$ shielding is not possible IP65 with cable diameter 6-7 mm > 500 Mating cycles

10 A

250 V

Ш

4000 V

#### Material

Contact material Contact plating Contact body material REACH SVHC

CuZn (brass) Ag (silver) PBT (UL94 V-0) CAS 96-45-7 (Imidazolidine-2-thione)

CAS 7439-92-1 (Lead)

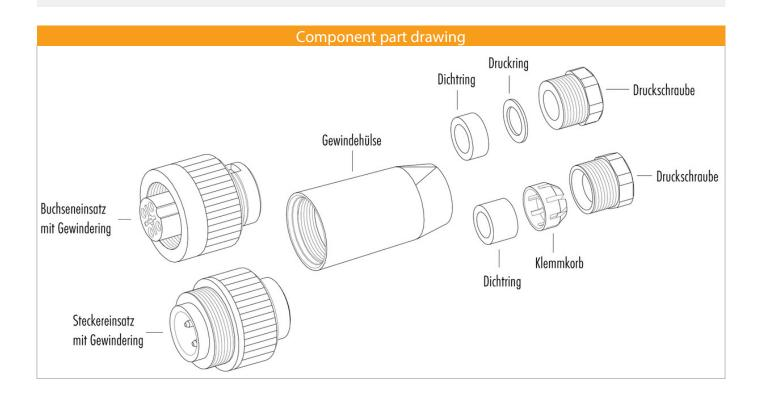
## **Product data sheet**

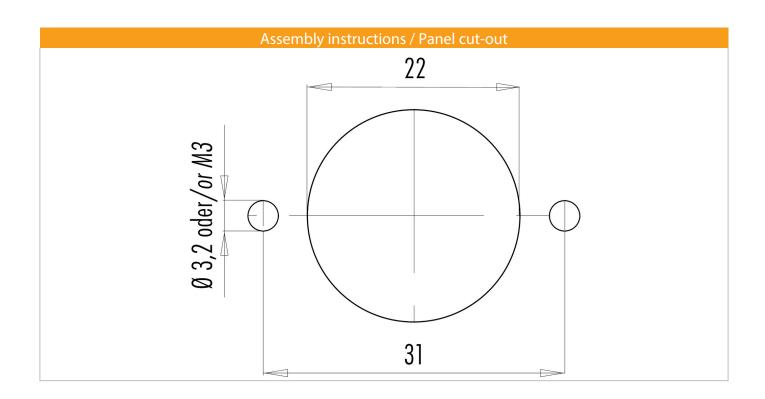
## **Power connectors**



Product description RD24 cable connector, Contacts: 6+PE, 6.0 - 8.0 mm, shielding is not possible, screw clamp, IP67, PG9

Area **RD24 series 692**Order number **99 0217 00 07** 





#### **Product data sheet**

#### Power connectors



Product description RD24 cable connector, Contacts: 6+PE, 6.0 - 8.0 mm, shielding is not possible, screw clamp, IP67, PG9

Area **RD24 series 692**Order number **99 0217 00 07** 

## Security notices

The connector must not be connected or separated under load. Non-observance and incorrect use can result in personal injury.

The connectors are designed for use in plant, control system and electrical equipment. The end user is responsible for checking whether the connectors are suitable for use in other applications.

To prevent the connector being opened unintentionally when used in electrical circuits containing hazardous life parts, the thread between the housing and the connector head must be secured using a suitable cyanoacrylate adhesive. This does not apply to connectors used in SELV and PELV circuits according to IEC 61140 (EN 61140, VDE 0140-1)

Connectors used in electrical circuits containing hazardous life parts must only be assembled and used by or under the supervision of persons with the requisite electrotechnical training, taking the applicable regulations and standards into account.

Connectors with degree of protection IP 67 and IP 68 are not suitable for use under water. When used outdoors, the connectors must be separately protected against corrosion. For further information about IP degrees of protection refer to 'Technical support' in the Download Centre.

To lock the cable connector to the equipment connector, the threaded ring is tightened until it is 'finger-tight' (approx. 50 cNm).